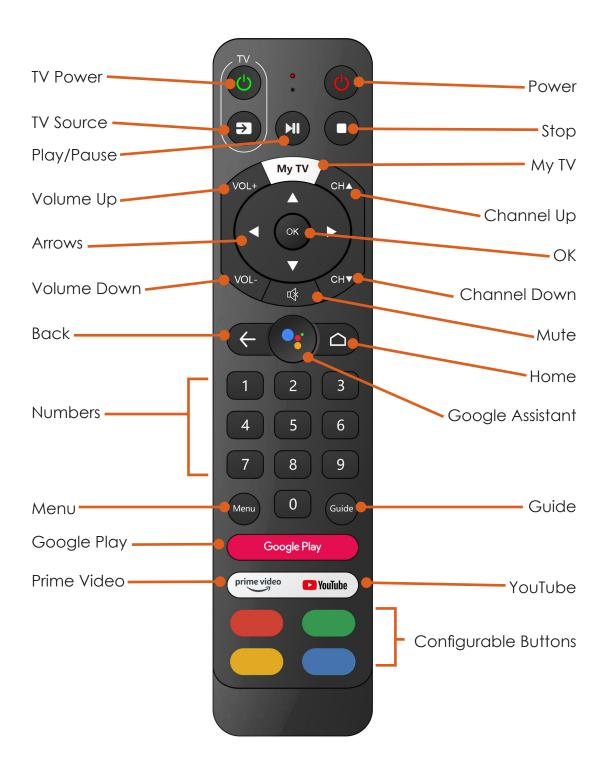


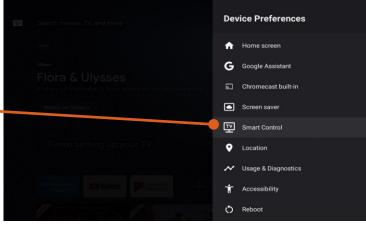
EVO PRO REMOTE GUIDE





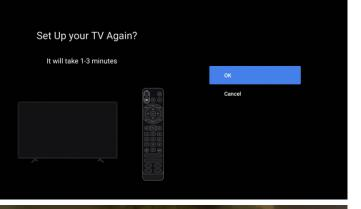
PROGRAM REMOTE TO TV

Under Settings -> Device Preferences -> Smart Control you can program the remote to the TV.



MANUAL REMOTE CONTROL UPDATE PROCESS

- Under Settings -> Device Preferences
 -> Smart Control you can update your remote control.
- If your TV brand is automatically found, it will show in the window as shown to the right, simply check Yes to continue.
- 3 If your TV brand is not automatically found, you can type in the brand of the TV as shown.
- 4 Once you have validated the TV Power button works, choose **Yes** to continue.
- 5 Once you have validated the Source button works, choose **Yes** to continue.





Choose your TV brand

